Level

Felix and Herbert



Introduction:

We are going to make a game of catch with **Felix the cat** and **Herbert the mouse**. You control Herbert with the mouse and try to avoid getting caught by Felix. The longer you avoid him the more points you score, but don't get caught because your score will go down!





Activity Checklist – Follow these INSTRUCTIONS one by one



Test Your Project – Click on the green flag to TEST your code



Save Your Project – Click on this to **SAVE** your work







STEP 1: Felix follows the mouse pointer

Keep track of your progess by ticking off the boxes below:

We want Felix the cat to follow the mouse pointer.

Activity Checklist	
1. Start a new project.	
 Click on the stage next to the sprite and switch to the Backgrounds tab, and then import the background indoors/hall. Delete the original blank background. 	
3. Change the name of the sprite to Felix .	
4. Make sure Felix only points left-right by clicking this button:	
5. Create this script: when clicked forever point towards mouse-pointer move 10 steps next costume play drum 62 for 0.3 beats Test Your Project	
Click the green flag.	
Does Felix follow the mouse pointer? Does it look like he's walking when he moves? Does he move at the right speed?)
SAVE YOUR PROJECT	





STEP 2: Felix chases Herbert

Keep track of your progess by ticking off the boxes below:

Next, we want Felix to chase Herbert the mouse, rather than the mouse pointer.

Activity Checklist		
 Create another sprite using the choose new sprite from file button and selecting animals/mouse1. 	*	
2. Change the name of the sprite to Herbert .		
3. Edit the costume and make it smaller than Felix. Try six clicks on the shrink button:		
4. Make sure Herbert only points left-right.		
5. Give Herbert this script: when clicked forever go to mouse-pointer point towards Felix Test Your Project	•••••	
Click the green flag.		
Does Herbert move with the mouse pointer? Does Felix chase Herbert?		
SAVE YOUR PROJECT		

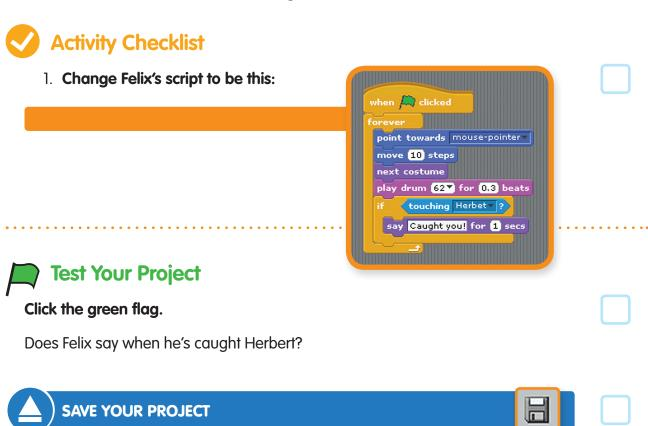




STEP 3: Felix says when he's caught Herbert

Keep track of your progess by ticking off the boxes below:

We want Felix to know when he's caught Herbert, and tell us.





STEP 4: Herbert turns into a ghost when he's caught

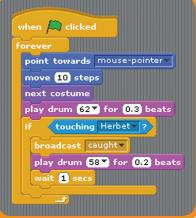
Keep track of your progess by ticking off the boxes below:

Instead of Felix saying something, we want Herbert to turn into a ghost when he's caught.



Activity Checklist

- 1. Change Felix's script to send this message when he catches Herbert.
- 2. **Import** a new costume into Herbert from **fantasy/ghost2-a**.
- 3. **Edit** the costume to make it smaller. Six clicks on the shrink button should do.
- Change the names of Herbert's costumes so the mouse costume is called 'alive' and the ghost costume is called 'dead'.
- 5. Create a new script for Herbert to turn him into a ghost:





switch to costume alive▼



Test Your Project

Click the green flag.

Does Herbert turn into a ghost when he's caught?

Does Felix play the right sounds at the right time?

Does Felix still stay still for long enough for Herbert to get away







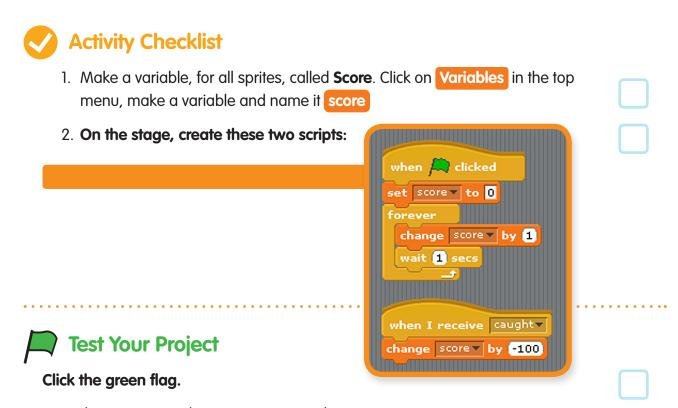




STEP 5: Keep Score

Keep track of your progess by ticking off the boxes below:

Let's add a score so we know how well we do at keeping Herbert alive. We'll start the score at zero and increase it by one every second. If Felix catches Herbert, we'll reduce the score by one hundred.



Does the score go up by one every second?

Does the score go down by one hundred when Herbert is caught?

What happens when Herbert is caught before score reaches one hundred?

Does the score go back to zero when you start a new game?



Well done you've finished, now you can enjoy the game!

Don't forget you can share your game with all your friends and family by clicking on **Share** on the menu bar!